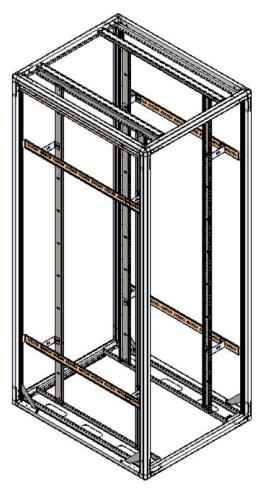


DATA SHEET





800W Cabinet Frame Assembly



Complete Cabinet Assembly



A fully customisable design which allows for hundreds of variations in size and panel configuration.

DESCRIPTION: RT II Cabinet Frame Assembly

42RU 800W 1000D

CABINET DIMENSION: 1992H x 800W x 1000D COLOUR: Ripple Black Gloss

WEIGHT: 44Kg

SHIPPING DIMENSION: 2032H x 840W x 1040D

SHIPPING WEIGHT: 48Kg

FEATURES:

- · Adjustable mounting rails
- Durable powder-coated finish
- Modular design
- · Vertical power rails can be mounted on uprights
- Superior weight to strength ratio
- · Excellent corrosion resistance
- · Doors can be left or right hand hinged
- Flush finish panels
- · Concealed hinges and fasteners
- · Quick release hinges and latches
- Fans, castors, levelling feet, cable managers, internal lights, chimney can be fitted
- Available in ripple black gloss finish. Grey nurse available upon request
- · Flat pack option available

STANDARD INCLUSIONS:

- Cabinet frame
- · Front and rear mounting rails
- Levelling feet (set of 4)
- RU labels on front rails only

Refer next page for full configuration detais and optional accessories



DATA SHEET

CUSTOM BUILD PROCESS:

STEP 1, 2, 3

Select your cabinet height x width x depth

STEP 4, 5

Select your desired front and rear door style

STEP 6

Add side panel to your cabinet

STEP 7


Select top panel of the cabinet


STEP 8

Select required base option

CASTORS (SET OF 4)

| Frame | Doors | | | | | Side Panel | Top Panel | Base | | |
|-------------|---------|------------|----------------------|--------|--------------------|------------|-----------|--------|-------------|---------|
| Part Number | Acrylic | Perforated | Curved Perforated | Steel | Bifold* | Vented | Standard | Plinth | Gland Plate | Castors |
| RT4207 | RT4212 | RT4214 | RT4214- CURVED | RT4222 | RT42YY- BIFOLD* | RT4238 | RT4592 | RT9156 | 9232-RB | 9040-M |





^{*}BI-FOLD DOOR - Style YY = width (mm) and type. 11 = 600 wide - acrylic | 21 = 600 wide - steel | 23 = 600 wide - perforated

OPTIONAL: 3 point locking can be retrofitted to any doors for additional security

^{**}PRIVACY SIDE PANEL - simply add "-PP" to standard side panel part number ie. RT1233-PP